
PYTHON FIRST PROGRAMS

2ND EDITION



FUNDAMENTALS OF PYTHON: FIRST PROGRAMS

KENNETH A. LAMBERT

MARTIN OSBORNE,

CONTRIBUTING AUTHOR



Australia • Brazil • Mexico • Singapore • United Kingdom • United States

This is an electronic version of the print textbook. Due to electronic rights restrictions, some third party content may be suppressed. Editorial review has deemed that any suppressed content does not materially affect the overall learning experience. The publisher reserves the right to remove content from this title at any time if subsequent rights restrictions require it. For valuable information on pricing, previous editions, changes to current editions, and alternate formats, please visit www.cengage.com/highered to search by ISBN#, author, title, or keyword for materials in your areas of interest.

Important Notice: Media content referenced within the product description or the product text may not be available in the eBook version.



Fundamentals of Python: First Programs, Second Edition Kenneth A. Lambert

SVP, GM Skills: Jonathan Lau

Product Team Manager: Kristin McNary

Associate Product Manager: Kate Mason

Executive Director of Development: Marah Bellegarde

Senior Content Development Manager: Leigh Hefferon

Content Development Manager: Jill Gallagher

Senior Content Developer: Natalie Pashoukos

Product Assistant: Jake Toth

Marketing Director: Michele McTighe

Marketing Manager: Stephanie

Albracht

Senior Content Project Manager: Jennifer Feltri-George

Senior Designer/Art Director: Diana Graham

Cover image: Digital_Art/ Shutterstock.com

Production Service/Composition: SPi Global © 2019, 2012 Cengage

ALL RIGHTS RESERVED. No part of this work covered by the copyright herein may be reproduced or distributed in any form or by any means, except as permitted by U.S. copyright law, without the prior written permission of the copyright owner.

Unless otherwise noted all tables/figures exhibits are © 2019 Cengage®

For product information and technology assistance, contact us at Cengage Customer & Sales Support, 1-800-354-9706

For permission to use material from this text or product, submit all requests online at www.cengage.com/permissions.

Further permissions questions can be e-mailed to permissionrequest@cengage.com

Library of Congress Control Number: 2017952738

Softbound ISBN: 978-1-337-56009-2 Loose Leaf ISBN: 978-1-337-69934-1

Cengage

20 Channel Center Street Boston, MA, 02210 USA

Cengage is a leading provider of customized learning solutions with employees residing in nearly 40 different countries and sales in more than 125 countries around the world. Find your local representative at www.cengage.com.

Cengage products are represented in Canada by Nelson Education, Ltd.

To learn more about Cengage, visit www.cengage.com.

Purchase any of our products at your local college store or at our preferred online store **www.cengagebrain.com**.

Notice to the Reader

Publisher does not warrant or guarantee any of the products described herein or perform any independent analysis in connection with any of the product information contained herein. Publisher does not assume, and expressly disclaims, any obligation to obtain and include information other than that provided to it by the manufacturer. The reader is expressly warned to consider and adopt all safety precautions that might be indicated by the activities described herein and to avoid all potential hazards. By following the instructions contained herein, the reader willingly assumes all risks in connection with such instructions. The publisher makes no representations or warranties of any kind, including but not limited to, the warranties of fitness for particular purpose or merchantability, nor are any such representations implied with respect to the material set forth herein, and the publisher takes no responsibility with respect to such material. The publisher shall not be liable for any special, consequential, or exemplary damages resulting, in whole or part, from the readers' use of, or reliance upon, this material.

Printed in the United States of America

Print Number: 01 Print Year: 2017

Table of Contents

	Preface xii i
CHAPTER 1	Introduction
	Two Fundamental Ideas of Computer Science: Algorithms and Information Processing
	Algorithms
	Information Processing
	Exercises
	Computer Hardware
	Computer Software
	Exercises
	A Not-So-Brief History of Computing Systems
	Before Electronic Digital Computers
	The First Electronic Digital Computers (1940–1950) 13
	The First Programming Languages (1950–1965) 14
	Integrated Circuits, Interaction,
	and Timesharing (1965–1975) 16
	Personal Computing and Networks (1975–1990) 17
	Consultation, Communication,
	and E-Commerce (1990–2000) 19
	Mobile Applications and Ubiquitous
	Computing (2000-present)
	Getting Started with Python Programming
	Running Code in the Interactive Shell
	Input, Processing, and Output
	Editing, Saving, and Running a Script 27
	Behind the Scenes: How Python Works 28
	Exercises
	Detecting and Correcting Syntax Errors
	Exercises
	Suggestions for Further Reading
	Summary

įν

	Review Questions
CHAPTER 2	Software Development, Data Types, and Expressions
	The Software Development Process. 35 Exercises. 37 Case Study: Income Tax Calculator 38 Strings, Assignment, and Comments 41 Data Types 41 String Literals. 42 Escape Sequences 43 String Concatenation 43 Variables and the Assignment Statement 44 Program Comments and Docstrings 45 Exercises. 46 Numeric Data Types and Character Sets. 47 Integers 47 Floating-Point Numbers 47 Character Sets 48 Exercises. 49 Expressions 49 Arithmetic Expressions. 50 Mixed-Mode Arithmetic and Type Conversions 52 Exercises. 53 Using Functions and Modules 54 Calling Functions: Arguments and Return Values 54 The math Module 55 The Main Module 56 Program Format and Structure 57 Running a Script from a Terminal Command Prompt 57 Exercises. 59 Summary 59 Review Questions 61 Projects 62
CHAPTER 3	Loops and Selection Statements 64
	Definite Iteration: The for Loop

22

68

	Loop Errors: Off-by-One Error	68
	Traversing the Contents of a Data Sequence	
	Specifying the Steps in the Range	
	Loops That Count Down	
	Exercises	
	Formatting Text for Output	
	Exercises	
	Case Study: An Investment Report	
	Selection: if and if-else Statements	
	The Boolean Type, Comparisons, and Boolean	
	Expressions	77
	if-else Statements	
	One-Way Selection Statements	
	Multi-Way if Statements	
	Logical Operators and Compound Boolean Expressions	
	Short-Circuit Evaluation	
	Testing Selection Statements	
	Exercises	
	Conditional Iteration: The while Loop	
	The Structure and Behavior of a while Loop	
	Count Control with a while Loop	
	The while True Loop and the break Statement	
	Random Numbers	
	Loop Logic, Errors, and Testing	
	Exercises	
	Case Study: Approximating Square Roots	
	Summary	
	Review Questions	
	Projects	99
CHAPTER 4	Strings and Text Files	02
	Accessing Characters and Substrings in Strings	103
		103
	The Subscript Operator	104
		105
	5 9	105
		106
		106
		109
		109
		110
		111
	converting binary to becomiar	1

νi

	Octal and Hexadecimal Numbers
	Exercises
	String Methods
	Exercises
	Text Files
	Text Files and Their Format
	Writing Text to a File
	Writing Numbers to a File
	Reading Text from a File
	Reading Numbers from a File
	Accessing and Manipulating Files and Directories on Disk
	Exercises
	Case Study: Text Analysis
	,
	Projects
CHAPTER 5	Lists and Dictionaries
	Lists
	List Literals and Basic Operators
	Replacing an Element in a List
	List Methods for Inserting and Removing Elements 138
	Searching a List
	Sorting a List
	Mutator Methods and the Value None
	Aliasing and Side Effects
	Equality: Object Identity and Structural
	Equivalence
	Example: Using a List to Find the Median
	of a Set of Numbers
	Tuples
	•
	Defining Simple Functions
	The Syntax of Simple Function Definitions 146
	Parameters and Arguments
	The return Statement
	Boolean Functions
	Defining a main Function
	Exercises
	Case Study: Generating Sentences
Convright 2019 Cengage	e Learning, All Rights Reserved, May not be copied, scanned, or duplicated, in whole or in part. WCN 02-200-203

Converting Decimal to Binary.

112

112

	Dictionaries) :
	Dictionary Literals) (
	Adding Keys and Replacing Values	54
	Accessing Values	54
	Removing Keys	55
	Traversing a Dictionary	55
	Example: The Hexadecimal System Revisited 15	56
	Example: Finding the Mode of a List of Values 15	5 7
	Exercises	58
	Case Study: Nondirective Psychotherapy	59
	Summary	33
	Review Questions	54
	Projects	55
CHAPTER 6	Design with Functions	7
	A Quick Review of What Functions Are and How	
	They Work	. s
	Functions as Abstraction Mechanisms	
	Functions Eliminate Redundancy	
	Functions Hide Complexity	
	Functions Support General Methods with Systematic	' (
	, ,	7 (
	Variations	
	9 1	
	, ,	
	The Design of the Sentence-Generator Program 17 The Design of the Doctor Program	
	1 1 0 1 1 1 1 1 1 1 1 1 1 1 1 1 1 1 1 1	
	3	
	Defining a Recursive Function	
	Tracing a Recursive Function	/ /
	Using Recursive Definitions to Construct Recursive	70
	Functions	
	Recursion in Sentence Structure	
	Infinite Recursion	
	The Costs and Benefits of Recursion	
	Exercises	
	Case Study: Gathering Information from a File System 18	
	Managing a Program's Namespace)(
	Module Variables, Parameters, and Temporary	\ ^
	Variables	
	Scope	1

CONTENTS

viii

	Higher-Order Functions)5
	Functions as First-Class Data Objects)5
	Mapping	96
	Filtering	7
	Reducing	7
	Using Tambda to Create Anonymous Functions 19	8(
	Creating Jump Tables	99
	Exercises	9
	Summary	0(
	Review Questions)2
	Projects)3
CHAPTER 7	Simple Graphics and Image Processing 20	5
	Simple Graphics)6
	Overview of Turtle Graphics	
	Turtle Operations	
	Setting Up a turtle.cfg File and Running IDLE	
	Object Instantiation and the turtle Module 21	
	Drawing Two-Dimensional Shapes	
	Examining an Object's Attributes	
	Manipulating a Turtle's Screen	
	Taking a Random Walk	
	Colors and the RGB System	. 5
	Example: Filling Radial Patterns with Random	
	Colors	. 6
	Exercises	8
	Case Study: Recursive Patterns in Fractals 21	8
	Image Processing	22
	Analog and Digital Information	23
	Sampling and Digitizing Images	23
	Image File Formats	24
	Image-Manipulation Operations	24
	The Properties of Images	25
	The images Module	25
	A Loop Pattern for Traversing a Grid	8
	A Word on Tuples	29
	Converting an Image to Black and White	30
	Converting an Image to Grayscale	31
	Copying an Image	32
	Blurring an Image	3
Convright 2019 Cengage	Learning All Rights Reserved May not be copied scanned or duplicated in whole or in part. WCN 02-200-2	2ns

Using Keywords for Default and Optional Arguments . .

192

193

194

234

۰		
	v	
ı	ж	

Exercises. 237 Summary. 237 Review Questions 238 Projects 240 CHAPTER 8 Graphical User Interfaces 244 The Behavior of Terminal-Based Programs and GUI-Based Programs 245 The Terminal-Based Version 246 The GUI-Based Version 246 Event-Driven Programming 248 Exercises 249 Coding Simple GUI-Based Programs 249 A Simple "Hello World" Program 249 A Template for All GUI Programs 251 The Syntax of Class and Method Definitions 251 Subclassing and Inheritance as Abstraction Mechanisms 252
Review Questions
CHAPTER 8 Graphical User Interfaces
The Behavior of Terminal-Based Programs and GUI-Based Programs
The Behavior of Terminal-Based Programs and GUI-Based Programs
Programs
Programs
The Terminal-Based Version
The GUI-Based Version
Event-Driven Programming
Exercises
Coding Simple GUI-Based Programs
A Simple "Hello World" Program
A Template for All GUI Programs
The Syntax of Class and Method Definitions
Subclassing and Inheritance as Abstraction
S S S S S S S S S S S S S S S S S S S
Exercises
Windows and Window Components
Windows and Their Attributes
Window Layout
Types of Window Components and Their Attributes 256
Displaying Images
Exercises
Command Buttons and Responding to Events 260
Exercises
Input and Output with Entry Fields
Text Fields
Integer and Float Fields for Numeric Data 264
Using Pop-Up Message Boxes
Exercises
Defining and Using Instance Variables
Exercises
Case Study: The Guessing Game Revisited 269
Other Useful GUI Resources
Using Nested Frames to Organize Components 273
Multi-Line Text Areas
File Dialogs
Obtaining Input with Prompter Boxes 280
Check Buttons

Edge Detection

X

	Radio Buttons	282
	Keyboard Events	284
	Working with Colors	
	Using a Color Chooser	
	Summary	289
	Review Questions	289
	Projects	290
CHAPTER 9	Design with Classes	293
	Getting Inside Objects and Classes	294
	A First Example: The Student Class	295
	Docstrings	297
	Method Definitions	297
	Theinit Method and Instance Variables	298
	Thestr Method	299
	Accessors and Mutators	299
	The Lifetime of Objects	299
	Rules of Thumb for Defining a Simple Class	300
	Exercises	301
	Case Study: Playing the Game of Craps	301
	Data-Modeling Examples	309
	Rational Numbers	309
	Rational Number Arithmetic and Operator Overloading .	311
	Comparison Methods	312
	Equality and the <u>eq</u> Method	313
	Savings Accounts and Class Variables	314
	Putting the Accounts into a Bank	317
	Using pickle for Permanent Storage of Objects	319
	Input of Objects and the try-except Statement	320
	Playing Cards	321
	Exercises	324
	Case Study: An ATM	324
	Building a New Data Structure: The Two-Dimensional Grid .	330
	The Interface of the Grid Class	330
	The Implementation of the Grid Class: Instance	
	Variables for the Data	332
	The Implementation of the Grid Class: Subscript	
	and Search	333
	Case Study: Data Encryption with a Block Cipher	333
	Structuring Classes with Inheritance and Polymorphism	337
	Inheritance Hierarchies and Modeling	338
	Example 1: A Restricted Savings Account	339
	Example 2: The Dealer and a Player in the Game	

Copyright 2019 Cengage Learning. An fail and said and May not be copied, scanned, or duplicated, in whole or in part. WCN 02-23-40

344

	Programming	345 346 347 348 349
CHAPTER 10	Multithreading, Networks, and Client/Server Programming	352
	Threads and Processes Threads Sleeping Threads Producer, Consumer, and Synchronization Exercises. The Readers and Writers Problem Using the SharedCe11 Class Implementing the Interface of the SharedCe11 Class Implementing the Helper Methods of the SharedCe11 Class Testing the SharedCe11 Class with a Counter Object Defining a Thread-Safe Class Exercises. Networks, Clients, and Servers IP Addresses Ports, Servers, and Clients. Sockets and a Day/Time Client Script A Day/Time Server Script A Two-Way Chat Script Handling Multiple Clients Concurrently Exercises. Case Study: Setting Up Conversations between Doctors and Patients. Summary Review Questions Projects	353 354 357 358 364 365 365 371 372 373 373 375 377 377 378 380 381 386 387
CHAPTER 11	Searching, Sorting, and Complexity Analysis 3	390
	Measuring the Efficiency of Algorithms	391 391 394

The Costs and Benefits of Object-Oriented

χij

	Complexity Analysis	39/
	Orders of Complexity	397
	Big-O Notation	399
	The Role of the Constant of Proportionality	400
	Measuring the Memory Used by an Algorithm	400
		401
	Search Algorithms	401
		401
	•	402
	Best-Case, Worst-Case, and Average-Case	
		403
	•	403
		405
	5	405
		406
		407
		408
	Best-Case, Worst-Case, and Average-Case	
		410
		410
		411
	· ·	411
	9	415
		418
	, ,	419
		420
	, 6	421
	,	427
	•	428
	Projects	429
APPENDIX A	Python Resources 4	32
	·	
APPENDIX B	Installing the images	
	and breezypythongui Libraries 4	34
	, i , i	
APPENDIX C	The API for Image Processing 4	36
APPENDIX D	Transition from Python to Java and $C++$ 4	38
	•	
	Glossary	39
	•	
	Index	55

Preface

"Everyone should learn how to code." That's my favorite quote from Suzanne Keen, the Thomas Broadus Professor of English and Dean of the College at Washington and Lee University, where I have taught computer science for more than 30 years. The quote also states the reason why I wrote the first edition of *Fundamentals of Python: First Programs*, and why I now offer you this second edition. The book is intended for an introductory course in programming and problem solving. It covers the material taught in a typical Computer Science 1 course (CS1) at the undergraduate or high school level.

This book covers five major aspects of computing:

- Programming Basics—Data types, control structures, algorithm development, and
 program design with functions are basic ideas that you need to master in order to
 solve problems with computers. This book examines these core topics in detail and
 gives you practice employing your understanding of them to solve a wide range of
 problems.
- Object-Oriented Programming (OOP)—Object-oriented programming is the dominant programming paradigm used to develop large software systems. This book introduces you to the fundamental principles of OOP and enables you to apply them successfully.
- 3. **Data and Information Processing**—Most useful programs rely on data structures to solve problems. These data structures include strings, arrays, files, lists, and dictionaries. This book introduces you to these commonly used data structures and includes examples that illustrate criteria for selecting the appropriate data structures for given problems.
- 4. **Software Development Life Cycle**—Rather than isolate software development techniques in one or two chapters, this book deals with them throughout in the context of numerous case studies. Among other things, you'll learn that coding a program is often not the most difficult or challenging aspect of problem solving and software development.
- 5. **Contemporary Applications of Computing**—The best way to learn about programming and problem solving is to create interesting programs with real-world applications. In this book, you'll begin by creating applications that involve numerical problems and text processing. For example, you'll learn the basics of encryption techniques such as those that are used to make your credit card number and other information secure on the Internet. But unlike many other introductory texts, this

one does not restrict itself to problems involving numbers and text. Most contemporary applications involve graphical user interfaces, event-driven programming, graphics, image manipulation, and network communications. These topics are not consigned to the margins, but are presented in depth after you have mastered the basics of programming.

Why Python?

Computer technology and applications have become increasingly more sophisticated over the past three decades, and so has the computer science curriculum, especially at the introductory level. Today's students learn a bit of programming and problem solving, and they are then expected to move quickly into topics like software development, complexity analysis, and data structures that, 30 years ago, were relegated to advanced courses. In addition, the ascent of object-oriented programming as the dominant paradigm of problem solving has led instructors and textbook authors to implant powerful, industrial-strength programming languages such as C++ and Java in the introductory curriculum. As a result, instead of experiencing the rewards and excitement of solving problems with computers, beginning computer science students often become overwhelmed by the combined tasks of mastering advanced concepts as well as the syntax of a programming language.

This book uses the Python programming language as a way of making the first year of studying computer science more manageable and attractive for students and instructors alike. Python has the following pedagogical benefits:

- Python has simple, conventional syntax. Python statements are very close to those of
 pseudocode algorithms, and Python expressions use the conventional notation found in
 algebra. Thus, students can spend less time learning the syntax of a programming language and more time learning to solve interesting problems.
- Python has safe semantics. Any expression or statement whose meaning violates the definition of the language produces an error message.
- Python scales well. It is very easy for beginners to write simple programs in Python.
 Python also includes all of the advanced features of a modern programming language, such as support for data structures and object-oriented software development, for use when they become necessary.
- Python is highly interactive. Expressions and statements can be entered at an interpreter's prompts to allow the programmer to try out experimental code and receive immediate feedback. Longer code segments can then be composed and saved in script files to be loaded and run as modules or standalone applications.
- Python is general purpose. In today's context, this means that the language includes resources for contemporary applications, including media computing and networks.
- Python is free and is in widespread use in industry. Students can download Python to run on a variety of devices. There is a large Python user community, and expertise in Python programming has great résumé value.

ΧV

To summarize these benefits, Python is a comfortable and flexible vehicle for expressing ideas about computation, both for beginners and for experts. If students learn these ideas well in the first course, they should have no problems making a quick transition to other languages needed for courses later in the curriculum. Most importantly, beginning students will spend less time staring at a computer screen and more time thinking about interesting problems to solve.

Organization of the Book

The approach of this text is easygoing, with each new concept introduced only when it is needed.

Chapter 1 introduces computer science by focusing on two fundamental ideas, algorithms and information processing. A brief overview of computer hardware and software, followed by an extended discussion of the history of computing, sets the context for computational problem solving.

Chapters 2 and 3 cover the basics of problem solving and algorithm development using the standard control structures of expression evaluation, sequencing, Boolean logic, selection, and iteration with the basic numeric data types. Emphasis in these chapters is on problem solving that is both systematic and experimental, involving algorithm design, testing, and documentation.

Chapters 4 and 5 introduce the use of the strings, text files, lists, and dictionaries. These data structures are both remarkably easy to manipulate in Python and support some interesting applications. Chapter 5 also introduces simple function definitions as a way of organizing algorithmic code.

Chapter 6 explores the technique and benefits of procedural abstraction with function definitions. Top-down design, stepwise refinement, and recursive design with functions are examined as means of structuring code to solve complex problems. Details of namespace organization (parameters, temporary variables, and module variables) and communication among software components are discussed. A section on functional programming with higher-order functions shows how to exploit functional design patterns to simplify solutions.

Chapter 7 focuses on the use of existing objects and classes to compose programs. Special attention is paid to the application programming interface (API), or set of methods, of a class of objects and the manner in which objects cooperate to solve problems. This chapter also introduces two contemporary applications of computing, graphics and image processing—areas in which object-based programming is particularly useful.

Chapter 8 introduces the definition of new classes to construct graphical user interfaces (GUIs). The chapter contrasts the event-driven model of GUI programs with the process-driven model of terminal-based programs. The creation and layout of GUI components are explored, as well as the design of GUI-based applications using the model/view pattern. The initial approach to defining new classes in this chapter is unusual for an introductory

textbook: students learn that the easiest way to define a new class is to customize an existing class using subclassing and inheritance.

Chapter 9 continues the exploration of object-oriented design with the definition of entirely new classes. Several examples of simple class definitions from different application domains are presented. Some of these are then integrated into more realistic applications, to show how object-oriented software components can be used to build complex systems. Emphasis is on designing appropriate interfaces for classes that exploit polymorphism.

Chapter 10 covers advanced material related to several important areas of computing: concurrent programming, networks, and client/server applications. This chapter thus gives students challenging experiences near the end of the first course. Chapter 10 introduces multithreaded programs and the construction of simple network-based client/server applications.

Chapter 11 covers some topics addressed at the beginning of a traditional CS2 course. This chapter introduces complexity analysis with big-O notation. Enough material is presented to enable you to perform simple analyses of the running time and memory usage of algorithms and data structures, using search and sort algorithms as examples.

Special Features

This book explains and develops concepts carefully, using frequent examples and diagrams. New concepts are then applied in complete programs to show how they aid in solving problems. The chapters place an early and consistent emphasis on good writing habits and neat, readable documentation.

The book includes several other important features:

- Case studies—These present complete Python programs ranging from the simple to
 the substantial. To emphasize the importance and usefulness of the software development life cycle, case studies are discussed in the framework of a user request, followed
 by analysis, design, implementation, and suggestions for testing, with well-defined tasks
 performed at each stage. Some case studies are extended in end-of-chapter programming projects.
- Chapter objectives and chapter summaries—Each chapter begins with a set of learning objectives and ends with a summary of the major concepts covered in the chapter.
- Key terms and a glossary—When a technical term is introduced in the text, it appears in boldface. Definitions of the key terms are also collected in a glossary.
- Exercises—Most major sections of each chapter end with exercise questions that reinforce the reading by asking basic questions about the material in the section. Each chapter ends with a set of review exercises.
- Programming projects—Each chapter ends with a set of programming projects of varying difficulty.

- A software toolkit for image processing—This book comes with an open-source Python toolkit for the easy image processing discussed in Chapter 7. The toolkit can be obtained from the student downloads page on www.cengage.com, or at http://home.wlu.edu/~lambertk/python/
- A software toolkit for GUI programming—This book comes with an open-source
 Python toolkit for the easy GUI programming introduced in Chapter 8. The toolkit can
 be obtained from the student downloads page on www.cengage.com, or at http://home
 .wlu.edu/~lambertk/breezypythongui/
- Appendices—Four appendices include information on obtaining Python resources, installing the toolkits, and using the toolkits' interfaces.

New in This Edition

The most obvious change in this edition is the addition of full color. All program examples include the color coding used in Python's IDLE, so students can easily identify program elements such as keywords, program comments, and function, method, and class names. Several new figures have been added to illustrate concepts, and many exercises and programming projects have been reworked. The brief history of computing in Chapter 1 has been brought up to date. A discussion of a **Grid** type has been included to give students exposure to a two-dimensional data structure. The book remains the only introductory Python text with a thorough introduction to realistic GUI programming. The chapter on GUIs (Chapter 8) now uses the **breezypythongui** toolkit to ease the introduction of this topic. The chapter on GUIs has also been placed ahead of the chapter on design with classes (Chapter 9). This arrangement allows students to explore the customizing of existing classes with GUI programming before they tackle the design of entirely new classes in the following chapter. Finally, a new section on the readers and writers problem has been added to Chapter 10, to illustrate thread-safe access to shared resources.

Instructor Resources

MindTap

MindTap activities for *Fundamentals of Python: First Programs* are designed to help students master the skills they need in today's workforce. Research shows employers need critical thinkers, troubleshooters, and creative problem-solvers to stay relevant in our fast-paced, technology-driven world. MindTap helps you achieve this with assignments and activities that provide hands-on practice and real-life relevance. Students are guided through assignments that help them master basic knowledge and understanding before moving on to more challenging problems.

All MindTap activities and assignments are tied to defined unit learning objectives. Hands-on coding labs provide real-life application and practice. Readings and dynamic visualizations support the lecture, while a post-course assessment measures exactly how

xvii

xviii

much a student has learned. MindTap provides the analytics and reporting to easily see where the class stands in terms of progress, engagement, and completion rates. Use the content and learning path as-is or pick-and-choose how our materials will wrap around yours. You control what the students see and when they see it. Learn more at http://www.cengage.com/mindtap/.

Instructor Companion Site

The following teaching tools are available for download at the Companion Site for this text. Simply search for this text at www.cengagebrain.com and choose "Instructor Downloads." An instructor login is required.

- **Instructor's Manual:** The Instructor's Manual that accompanies this textbook includes additional instructional material to assist in class preparation, including items such as Overviews, Chapter Objectives, Teaching Tips, Quick Quizzes, Class Discussion Topics, Additional Projects, Additional Resources, and Key Terms. A sample syllabus is also available.
- Test Bank: Cengage Testing Powered by Cognero is a flexible, online system that allows you to:
 - author, edit, and manage test bank content from multiple Cengage solutions
 - create multiple test versions in an instant
 - deliver tests from your LMS, your classroom, or wherever you want
- PowerPoint Presentations: This text provides PowerPoint slides to accompany each
 chapter. Slides may be used to guide classroom presentations, to make available to students for chapter review, or to print as classroom handouts. Files are provided for every
 figure in the text. Instructors may use the files to customize PowerPoint slides, illustrate
 quizzes, or create handouts.
- **Solutions:** Solutions to all programming exercises are available. If an input file is needed to run a programming exercise, it is included with the solution file.
- **Source Code:** The source code is available at *www.cengagebrain.com*. If an input file is needed to run a program, it is included with the source code.

We Appreciate Your Feedback

We have tried to produce a high-quality text, but should you encounter any errors, please report them to <code>lambertk@wlu.edu</code> or <code>http://support.cengage.com</code>. A list of errata, should they be found, as well as other information about the book, will be posted on the Web site <code>http://home.wlu.edu/~lambertk/python/</code> and with the student resources at <code>www.cengagebrain.com</code>.

Acknowledgments

I would like to thank my contributing author, Martin Osborne, for many years of advice, friendly criticism, and encouragement on several of my book projects. I am also grateful to the many students and colleagues at Washington and Lee University who have used this book and given helpful feedback on it over the life of the first edition.

In addition, I would like to thank the following reviewers for the time and effort they contributed to *Fundamentals of Python*: Steven Robinett, Great Falls College Montana State University; Mark Williams, University of Maryland Eastern Shore; Andrew Danner, Swarthmore College; Susan Fox, Macalester College; Emily Shepard, Central Carolina Community College.

Also, thank you to the individuals at Cengage who helped to assure that the content of all data and solution files used for this text were correct and accurate: John Freitas, MQA Project Leader, and Danielle Shaw, MQA Tester.

Finally, thanks to several other people whose work made this book possible: Kate Mason, Associate Product Manager, Cengage; Natalie Pashoukos, Senior Content Developer, Cengage; and Jennifer Feltri-George, Senior Content Project Manager, Cengage. I also want to thank Scarlett Lindsay for her superb copyediting of the book and Chandrasekar Subramanian for an excellent job managing the paging of the project.

Dedication

To my good friends, Lesley and David Novack Kenneth A. Lambert Lexington, VA xix

CHAPTER

Introduction

After completing this chapter, you will be able to

- Obscribe the basic features of an algorithm
- Explain how hardware and software collaborate in a computer's architecture
- Summarize a brief history of computing
- © Compose and run a simple Python program

As a reader of this book, you almost certainly have played a video game and listened to digital music. It's likely that you have watched a digital movie after preparing a snack in a microwave oven. Chances are that today you will make a phone call, send or receive a text message, take a photo, or consult your favorite social network on a cell phone. You and your friends have most likely used a desktop computer or a laptop computer to do some significant coursework in high school or college.

These activities rely on something in common: computer technology. Computer technology is almost everywhere, not only in our homes but also in our schools and in the places where we work and play. Computer technology plays an important role in entertainment, education, medicine, manufacturing, communications, government, and commerce. It has been said that we have digital lifestyles and that we live in an information age with an information-based economy. Some people even claim that nature itself performs computations on information structures present in DNA and in the relationships among subatomic particles.

It's difficult to imagine our world without computation, although we don't think about the actual computers very much. It's also hard to imagine that the human race did without computer technology for thousands of years, and that computer technology has pervaded the world as we know it for only the past 30 years or so.

In the following chapters, you will learn about computer science, which is the study of computation that has made this new technology and this new world possible. You will also learn how to use computers effectively and appropriately to enhance your own life and the lives of others.

Two Fundamental Ideas of Computer Science: Algorithms and Information Processing

Like most areas of study, computer science focuses on a broad set of interrelated ideas. Two of the most basic ones are **algorithms** and **information processing**. In this section, these ideas are introduced in an informal way. We will examine them in more detail in later chapters.

Algorithms

People computed long before the invention of modern computing devices, and many continue to use computing devices that we might consider primitive. For example, consider how merchants made change for customers in marketplaces before the existence of credit cards, pocket calculators, or cash registers. Making change can be a complex activity. It probably took you some time to learn how to do it, and it takes some mental effort to get it right every time. Let's consider what's involved in this process.

According to one method, the first step is to compute the difference between the purchase price and the amount of money that the customer gives the merchant. The result of

this calculation is the total amount that the merchant must return to the purchaser. For example, if you buy a dozen eggs at the farmers' market for \$2.39 and you give the farmer a \$10 bill, she should return \$7.61 to you. To produce this amount, the merchant selects the appropriate coins and bills that, when added to \$2.39, make \$10.00.

According to another method, the merchant starts with the purchase price and goes toward the amount given. First, coins are selected to bring the price to the next dollar amount (in this case, \$0.61 = 3 dimes, 1 nickel, and 4 pennies), then dollars are selected to bring the price to the next 5-dollar amount (in this case, \$2), and then, in this case, a \$5 bill completes the transaction. As you will see in this book, there can be many possible methods or algorithms that solve the same problem, and the choice of the best one is a skill you will acquire with practice.

Few people can subtract three-digit numbers without resorting to some manual aids, such as pencil and paper. As you learned in grade school, you can carry out subtraction with pencil and paper by following a sequence of well-defined steps. You have probably done this many times but never made a list of the specific steps involved. Making such lists to solve problems is something computer scientists do all the time. For example, the following list of steps describes the process of subtracting two numbers using a pencil and paper:

- **Step 1** Write down the two numbers, with the larger number above the smaller number and their digits aligned in columns from the right.
- **Step 2** Assume that you will start with the rightmost column of digits and work your way left through the various columns.
- **Step 3** Write down the difference between the two digits in the current column of digits, borrowing a 1 from the top number's next column to the left if necessary.
- **Step 4** If there is no next column to the left, stop. Otherwise, move to the next column to the left, and go back to Step 3.

If the **computing agent** (in this case a human being) follows each of these simple steps correctly, the entire process results in a correct solution to the given problem. We assume in Step 3 that the agent already knows how to compute the difference between the two digits in any given column, borrowing if necessary.

To make change, most people can select the combination of coins and bills that represent the correct change amount without any manual aids, other than the coins and bills. But the mental calculations involved can still be described in a manner similar to the preceding steps, and we can resort to writing them down on paper if there is a dispute about the correctness of the change.

The sequence of steps that describes each of these computational processes is called an **algorithm**. Informally, an algorithm is like a recipe. It provides a set of instructions that tells us how to do something, such as make change, bake bread, or put together a piece of furniture. More precisely, an algorithm describes a process that ends with a solution to a

problem. The algorithm is also one of the fundamental ideas of computer science. An algorithm has the following features:

- 1. An algorithm consists of a finite number of instructions.
- 2. Each individual instruction in an algorithm is well defined. This means that the action described by the instruction can be performed effectively or be **executed** by a computing agent. For example, any computing agent capable of arithmetic can compute the difference between two digits. So an algorithmic step that says "compute the difference between two digits" would be well defined. On the other hand, a step that says "divide a number by 0" is not well defined, because no computing agent could carry it out.
- An algorithm describes a process that eventually halts after arriving at a solution to a problem. For example, the process of subtraction halts after the computing agent writes down the difference between the two digits in the leftmost column of digits.
- 4. An algorithm solves a general class of problems. For example, an algorithm that describes how to make change should work for any two amounts of money whose difference is greater than or equal to \$0.00.

Creating a list of steps that describe how to make change might not seem like a major accomplishment to you. But the ability to break a task down into its component parts is one of the main jobs of a computer programmer. Once we write an algorithm to describe a particular type of computation, we can build a machine to do the computing. Put another way, if we can develop an algorithm to solve a problem, we can automate the task of solving the problem. You might not feel compelled to write a computer program to automate the task of making change, because you can probably already make change yourself fairly easily. But suppose you needed to do a more complicated task—such as sorting a list of 100 names. In that case, a computer program would be very handy.

Computers can be designed to run a small set of algorithms for performing specialized tasks such as operating a microwave oven. But we can also build computers, like the one on your desktop, that are capable of performing a task described by any algorithm. These computers are truly general-purpose problem-solving machines. They are unlike any machines we have ever built before, and they have formed the basis of the completely new world in which we live.

Later in this book, we introduce a notation for expressing algorithms and some suggestions for designing algorithms. You will see that algorithms and algorithmic thinking are critical underpinnings of any computer system.

Information Processing

Since human beings first learned to write several thousand years ago, they have processed information. Information itself has taken many forms in its history, from the marks impressed on clay tablets in ancient Mesopotamia; to the first written texts in ancient

Greece; to the printed words in the books, newspapers, and magazines mass-produced since the European Renaissance; to the abstract symbols of modern mathematics and science used during the past 350 years. Only recently, however, have human beings developed the capacity to automate the processing of information by building computers. In the modern world of computers, information is also commonly referred to as **data**. But what is information?

Like mathematical calculations, information processing can be described with algorithms. In our earlier example of making change, the subtraction steps involved manipulating symbols used to represent numbers and money. In carrying out the instructions of any algorithm, a computing agent manipulates information. The computing agent starts with some given information (known as **input**), transforms this information according to well-defined rules, and produces new information, known as **output**.

It is important to recognize that the algorithms that describe information processing can also be represented as information. Computer scientists have been able to represent algorithms in a form that can be executed effectively and efficiently by machines. They have also designed real machines, called electronic digital computers, which are capable of executing algorithms.

Computer scientists more recently discovered how to represent many other things, such as images, music, human speech, and video, as information. Many of the media and communication devices that we now take for granted would be impossible without this new kind of information processing. We examine many of these achievements in more detail in later chapters.

Exercises

These short end-of-section exercises are intended to stimulate your thinking about computing.

- 1. List three common types of computing agents.
- 2. Write an algorithm that describes the second part of the process of making change (counting out the coins and bills).
- 3. Write an algorithm that describes a common task, such as baking a cake or operating a DVD player.
- 4. Describe an instruction that is not well defined and thus could not be included as a step in an algorithm. Give an example of such an instruction.
- 5. In what sense is a laptop computer a general-purpose problem-solving machine?
- 6. List four devices that use computers and describe the information that they process. (*Hint:* Think of the inputs and outputs of the devices.)

The Structure of a Modern Computer System

We now give a brief overview of the structure of modern computer systems. A modern computer system consists of **hardware** and **software**. Hardware consists of the physical devices required to execute algorithms. Software is the set of these algorithms, represented as **programs**, in particular **programming languages**. In the discussion that follows, we focus on the hardware and software found in a typical desktop computer system, although similar components are also found in other computer systems, such as handheld devices and ATMs (automatic teller machines).

Computer Hardware

The basic hardware components of a computer are **memory**, a **central processing unit (CPU)**, and a set of **input/output devices**, as shown in Figure 1-1.

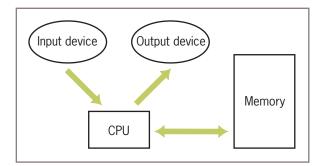


Figure 1-1 Hardware components of a modern computer system

Human users primarily interact with the input and output devices. The input devices include a keyboard, a mouse, a trackpad, a microphone, and a touchscreen. Common output devices include a monitor and speakers. Computers can also communicate with the external world through various **ports** that connect them to **networks** and to other devices such as smartphones and digital cameras. The purpose of most input devices is to convert information that human beings deal with, such as text, images, and sounds, into information for computational processing. The purpose of most output devices is to convert the results of this processing back to human-usable form.

Computer memory is set up to represent and store information in electronic form. Specifically, information is stored as patterns of **binary digits** (1s and 0s). To understand how this works, consider a basic device such as a light switch, which can only be in one of two states, on or off. Now suppose there is a bank of switches that control 16 small lights in a row. By turning the switches off or on, we can represent any pattern of 16 binary digits (1s and 0s) as patterns of lights that are on or off. As we will see later in this book, computer scientists have discovered how to represent any information, including text, images, and sound, in binary form.

Now, suppose there are 8 of these groups of 16 lights. We can select any group of lights and examine or change the state of each light within that collection. We have just developed a tiny model of computer memory. The memory has 8 cells, each of which can store 16 **bits** of binary information. A diagram of this model, in which the memory cells are filled with binary digits, is shown in Figure 1-2. This memory is also sometimes called **primary** or **internal** or **random access memory (RAM)**.

0-11-7	1	1	Λ	1	1	1	1	Λ	1	1	1	1	1	1	Λ	1
Cell 7 Cell 6	1	0	1	1	0	1	1	1	1	1	1	0	1	1	1	1
Cell 5	1	1	1	1	1	1	1	1	0	1	1	1	1	0	1	1
Cell 4	1	0	1	1	1	0	1	1	1	1	1	1	0	1	1	1
Cell 3	1	1	1	0	1	1	1	1	1	0	1	1	1	1	1	1
Cell 2	0	0	1	1	1	1	0	1	1	1	0	1	1	1	0	1
Cell 1	1	1	1	0	1	1	1	1	1	1	1	1	1	0	1	1
Cell 0	1	1	1	0	1	1	0	1	1	1	1	1	1	1	1	0

Figure 1-2 A model of computer memory

The information stored in memory can represent any type of data, such as numbers, text, images, or sound, or the instructions of a program. We can also store in memory an algorithm encoded as binary instructions for the computer. Once the information is stored in memory, we typically want to do something with it—that is, we want to process it. The part of a computer that is responsible for processing data is the central processing unit (CPU). This device, which is also sometimes called a **processor**, consists of electronic switches arranged to perform simple logical, arithmetic, and control operations. The CPU executes an algorithm by fetching its binary instructions from memory, decoding them, and executing them. Executing an instruction might involve fetching other binary information—the data—from memory as well.

The processor can locate data in a computer's primary memory very quickly. However, these data exist only as long as electric power comes into the computer. If the power fails or is turned off, the data in primary memory are lost. Clearly, a more permanent type of memory is needed to preserve data. This more permanent type of memory is called **external** or **secondary memory**, and it comes in several forms. **Magnetic storage media**, such as tapes and hard disks, allow bit patterns to be stored as patterns on a magnetic field. **Semiconductor storage media**, such as flash memory sticks, perform much the same function with a different technology, as do **optical storage media**, such as CDs and DVDs. Some of these secondary storage media can hold much larger quantities of information than the internal memory of a computer.

Computer Software

You have learned that a computer is a general-purpose problem-solving machine. To solve any computable problem, a computer must be capable of executing any algorithm. Because it is impossible to anticipate all of the problems for which there are algorithmic solutions, there is no way to "hardwire" all potential algorithms into a computer's

hardware. Instead, we build some basic operations into the hardware's processor and require any algorithm to use them. The algorithms are converted to binary form and then loaded, with their data, into the computer's memory. The processor can then execute the algorithms' instructions by running the hardware's more basic operations.

Any programs that are stored in memory so that they can be executed later are called software. A program stored in computer memory must be represented in binary digits, which is also known as **machine code**. Loading machine code into computer memory one digit at a time would be a tedious, error-prone task for human beings. It would be convenient if we could automate this process to get it right every time. For this reason, computer scientists have developed another program, called a **loader**, to perform this task. A loader takes a set of machine language instructions as input and loads them into the appropriate memory locations. When the loader is finished, the machine language program is ready to execute. Obviously, the loader cannot load itself into memory, so this is one of those algorithms that must be hardwired into the computer.

Now that a loader exists, we can load and execute other programs that make the development, execution, and management of programs easier. This type of software is called **system software**. The most important example of system software is a computer's **operating system**. You are probably already familiar with at least one of the most popular operating systems, such as Linux, Apple's macOS, and Microsoft's Windows. An operating system is responsible for managing and scheduling several concurrently running programs. It also manages the computer's memory, including the external storage, and manages communications between the CPU, the input/output devices, and other computers on a network. An important part of any operating system is its **file system**, which allows human users to organize their data and programs in permanent storage. Another important function of an operating system is to provide user interfaces—that is, ways for the human user to interact with the computer's software. A terminal-based interface accepts inputs from a keyboard and displays text output on a monitor screen. A graphical user interface (GUI) organizes the monitor screen around the metaphor of a desktop, with windows containing icons for folders, files, and applications. This type of user interface also allows the user to manipulate images with a pointing device such as a mouse. A **touchscreen interface** supports more direct manipulation of these visual elements with gestures such as pinches and swipes of the user's fingers. Devices that respond verbally and in other ways to verbal commands are also becoming widespread.

Another major type of software is called **applications software**, or simply **apps**. An application is a program that is designed for a specific task, such as editing a document or displaying a Web page. Applications include Web browsers, word processors, spreadsheets, database managers, graphic design packages, music production systems, and games, among millions of others. As you begin learning to write computer programs, you will focus on writing simple applications.

As you have learned, computer hardware can execute only instructions that are written in binary form—that is, in machine language. Writing a machine language program, however, would be an extremely tedious, error-prone task. To ease the process of writing computer programs, computer scientists have developed **high-level programming languages** for expressing algorithms. These languages resemble English and allow the author to express algorithms in a form that other people can understand.

A programmer typically starts by writing high-level language statements in a **text editor**. The programmer then runs another program called a **translator** to convert the high-level program code into executable code. Because it is possible for a programmer to make grammatical mistakes even when writing high-level code, the translator checks for **syntax errors** before it completes the translation process. If it detects any of these errors, the translator alerts the programmer via error messages. The programmer then has to revise the program. If the translation process succeeds without a syntax error, the program can be executed by the **run-time system**. The run-time system might execute the program directly on the hardware or run yet another program called an **interpreter** or **virtual machine** to execute the program. Figure 1-3 shows the steps and software used in the coding process.

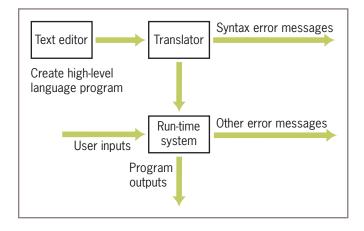


Figure 1-3 Software used in the coding process

Exercises

- 1. List two examples of input devices and two examples of output devices.
- 2. What does the central processing unit (CPU) do?
- 3. How is information represented in hardware memory?
- 4. What is the difference between a terminal-based interface and a graphical user interface?
- 5. What role do translators play in the programming process?

A Not-So-Brief History of Computing Systems

Now that we have in mind some of the basic ideas of computing and computer systems, let's take a moment to examine how they have taken shape in history. Figure 1-4 summarizes some of the major developments in the history of computing. The discussion that follows provides more details about these developments.